## **Marital Status**



- 36% of students survey reported that they are married61% of students reported that they are single
- 3% of students reported other

#### Children



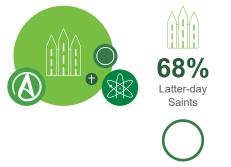
15% of students surveyed reported that they are **parents** with children living at home

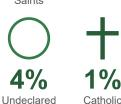
# **First Generation Students**



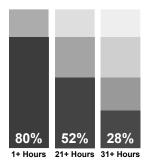
33% of students surveyed reported that they are the first in their family to attend college

# Religion





## Employment



Percent of students who work at least the given number of hours per week

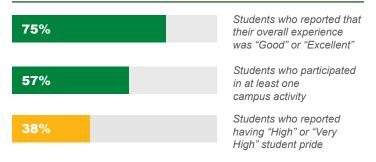
10%

Agnostic

**9%** 

Atheist

### **Campus Experience**



# Continuing at UVU



I intend to continue my studies at UVU during the Spring 2021 semester.

#### 85% Agree

#### 6% Disagree

9% Neither or Graduating

#### COVID-19

Since March 2020, has your employment been negatively impacted by COVID-19? (Loss of a job, reduced work hours, furloughed or laid off, childcare issues, etc.)

**54%** 

Since March 2020, have you become infected with COVID-19?

