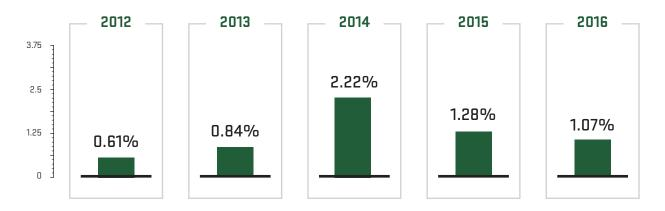
ACCESSIBILITY, ADA & AUTISM

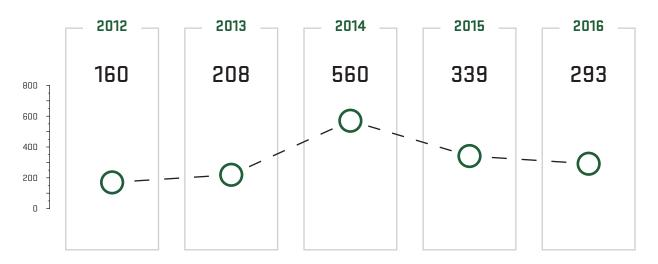


FALL TERMS 2012-2016

PERCENT OF STUDENT BODY THAT ACCESS ACCESSIBILITY SERVICES

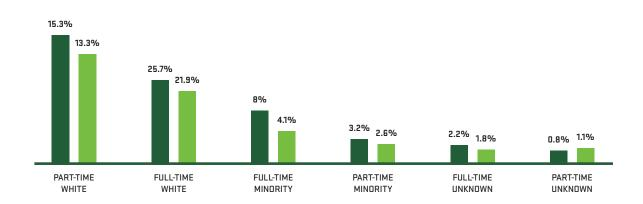


UNIQUE VISITS TO ACCESSIBILITY SERVICES



STUDENTS USING ACCESSIBILITY SERVICES FALL TERMS 2012-2016





FACTS



HIGHEST RATE of people with an autism-spectrum diagnosis - 1.8% of those surveyed

Facts from CDC

There is no information of the proportion of students at UVU who have some level of autism.



These students believe that access to mental health services and issues related to the ADA are Very Important



SATISFACTION OF UVU'S COMPLIANCE WITH ADA ISSUES



SATISFACTION OF MENTAL HEALTH SERVICES