



UTAH VALLEY UNIVERSITY

Utah Valley University is an integrated university and community college that educates every student for success in work and life through excellence in engaged teaching, services, and scholarship.

2021 FACT BOOK

PRODUCED BY **INSTITUTIONAL RESEARCH** AT **UTAH VALLEY UNIVERSITY**

800 W. UNIVERSITY PARKWAY SUITE BA-205 OREM, UTAH 84058-5999

TELEPHONE: **801.863.7923** FAX: **801.863.7924** EMAIL: <u>IR@UVU.EDU</u> UVU.EDU/IR



PREFACE

The Fact Book is an annual publication of Institutional Research (IR) at Utah Valley University. The purpose of the Fact Book is to present accumulated data as information useful to people inside and outside the university.

It should be noted that data extraction methods used for this publication are consistent with those used in previous years. The most current information will be reflected in the online Annual Report [uvu.edu/ir] as improved means of obtaining accurate information are developed.

This book contains only summaries of the most frequently requested data. You can find additional information and a complete listing of our research online at uvu.edu/ir. We invite users of this publication to freely comment on which information they would like to have included in future editions of the Fact Book. Please contact our office (801.863.7923) or email us (ir@uvu.edu) with your suggestions. IR wishes to thank the individuals and departments who have contributed to this publication.

IR compiled the data unless otherwise noted. Summer information is based on end-of-term data. Fall and spring information is based on data captured on the 15th day of instruction (i.e., "third week" reports).



CONTENTS

FAST FACTS	2
STUDENT DEMOGRAPHICS	5
ACADEMIC DEMOGRAPHICS	6
PLACES OF ORIGIN	9
APPLICANTS	11
FINANCIAL AID	13
OUTCOMES	15
PROGRAMS	18
FACULTY	20
SURVEY RESULTS	21
FACILITIES	22

FAST FACTS

41,262 TOTAL STUDENTS

1% increase

26,789,57 FULL-TIME EQUIVALENT

2% decrease

FAST FACTS (CONT.)



5,174 FACULTY AND STAFF

Accredited by: Northwest Commission on Colleges and Universities Basic Carnegie Classification*: Master's Colleges & Universities: Large Programs Elective Classification: Community Engagement *2021 Update: https://carnegieclassifications.iu.edu/ SC NCA West Conf

NCAA Division I

Western Athletic Conference (WAC)

NCAA Division I



STUDENT DEMOGRAPHICS

All data excludes high school students.

22.6 AVERAGE AGE

BBO/O

61%





Hispanic/Latino students make up UVU's largest group of students of color (12%)







48%

FFMALF

ACADEMIC DEMOGRAPHICS

% OF STUDENTS BY CLASS LEVEL













ACADEMIC DEMOGRAPHICS (CONT.)

% OF STUDENTS BY DEGREE LEVEL











ACADEMIC DEMOGRAPHICS (CONT.)

% OF STUDENTS BY REGISTRATION TYPE











PLACES OF ORIGIN

Where students are from at time of application.

80% итан

16% U.S. EXCLUDING UTAH

01% FOREIGN COUNTRIES

03% ALL OTHER, INCLUDING UNREPORTED/UNKNOWN

All data excludes high school students.



47% UTAH SERVICE REGIONS SUMMIT, WASATCH, & UTAH COUNTIES



PLACES OF ORIGIN (CONT.)

TOP 3 COUNTRIES 70 FOREIGN COUNTRIES REPRESENTED SOUTH KOREA 50 **TOP 3 STATES U.S. STATES** REPRESENTED IDAHO **CALIFORNIA** ARIZONA

APPLICANTS

All data excludes high school students.

FIRST-TIME, FIRST-YEAR 51% **ATTENDED FALL 2021** TRANSFER 71% APPLICANTS **ATTENDED FALL 2021**

BACK TO TABLE OF CONTENTS All data is for fall 2021 unless otherwise stated. uvu.edu/in

APPLICANTS [CONT.] E N E 3.52 **AVERAGE HIGH** SCHOOL GPA 22. 4 **AVERAGE ACT COMPOSITE SCORE**



50% MET UTAH'S ACT COMPOSITE BENCHMARK (22)



58% MET THE U.S. ACT COMPOSITE BENCHMARK (21)



45% NEEDED 1 OR MORE REMEDIAL/ DEVELOPMENTAL COURSE

FINANCIAL AID

DEGREE-SEEKING UNDERGRADUATE STUDENTS



64% APPLIED FOR NEED-BASED FINANCIAL AID





38% AWARDED ANY NEED-BASED SCHOLARSHIP OR GRANT







OUTCOMES

OUTCOME MEASURE*

Cohort Entering Year 2014-2015

40.74%

% OF STUDENTS COMPLETING ANY DEGREE IN 8 YEARS

***SOURCE: IPEDS**

OUTCOMES (CONT.)

RETENTION RATES*

Cohort Entering Year Fall 2020



FULL-TIME, FIRST-TIME BACHELOR'S COHORT



PART-TIME, FIRST-TIME BACHELOR'S COHORT

DEGREES AWARDED*

Summer 2020, Fall 2020, Spring 2021

292 MASTER

GRADUATE CERTIFICATE

uvu.edu/ir

3,996 BACHELOR

5,538 ASSOCIATE

2,745 CERTIFICATE/DIPLOMA

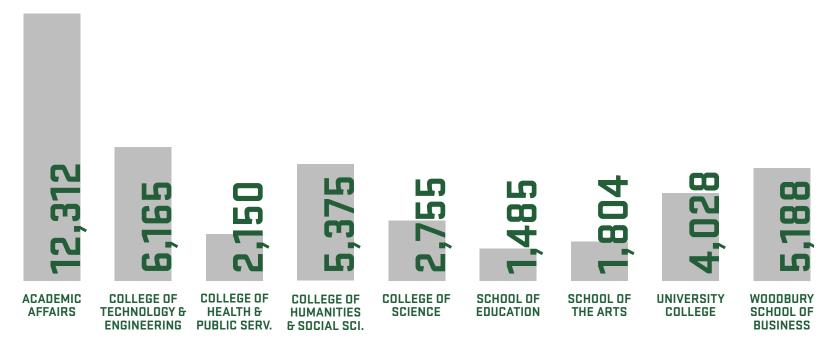
12,591 TOTAL

All data is for fall 2021 unless otherwise stated.



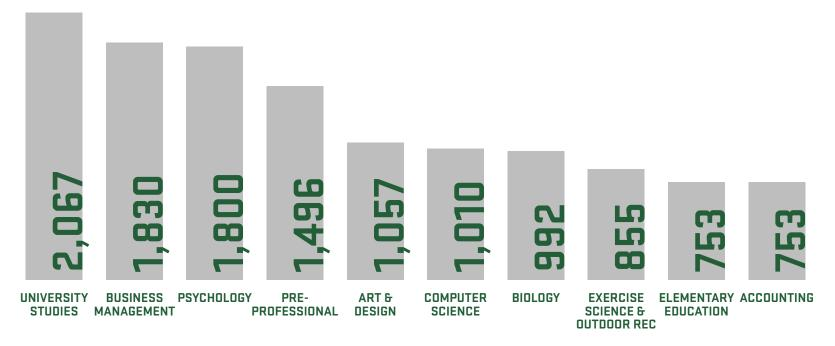
PROGRAMS

HEADCOUNT BY COLLEGE/SCHOOL



PROGRAMS (CONT.)

TOP 10 MAJORS (AT ANY DEGREE LEVEL)



FACULTY



544 TOTAL WITH DOCTORATE, OR OTHER TERMINAL DEGREE 23% 5-YEAR GROWTH

1 TOTAL WHOSE HIGHEST DEGREE IS A MASTER'S BUT NOT A TERMINAL MASTER'S

3% 5-YEAR GROWTH

5 TOTAL WHOSE HIGHEST DEGREE IS A BACHELOR'S OR OTHER/UNKNOWN

-21% 5-YEAR GROWTH

120 PEOPLE OF COLOR 22% 5-YEAR GROWTH



61.4%

OF ICH* TAUGHT BY FULL-TIME FACULTY

(WITHOUT CONCURRENT ENROLLMENT)

*Instructional Credit Hours: a measurement of teaching load

SURVEY RESULTS

ALUMNI SURVEY OF 2019-2020 GRADUATES







31.8%

OF GRADUATES ARE CONTINUING THEIR EDUCATION 1 YEAR AFTER GRADUATION **B1.9%** OF GRADUATES LIVE

IN UTAH 1 YEAR AFTER GRADUATION

ALUMNI SURVEY OF 2019-2020 GRADUATES



89% SAID THEIR EXPERIENCE AT UVU WAS GOOD OR EXCELLENT



48% SAID THEIR STUDENT PRIDE WAS HIGH OR VERY HIGH

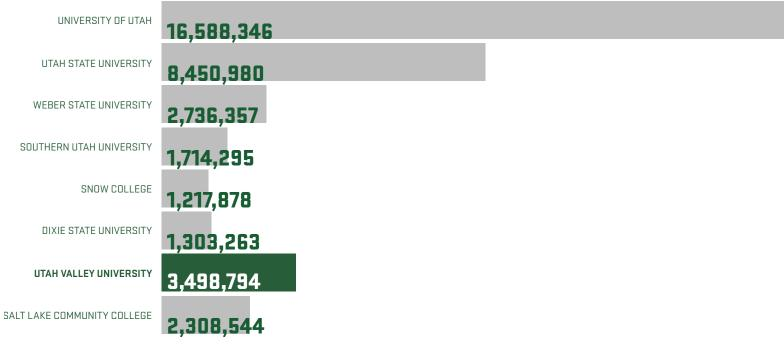
REPORTED PARTICIPATING IN AT LEAST ONE CAMPUS ACTIVITY

1

All data is for fall 2021 unless otherwise stated. uvu.edu/ir

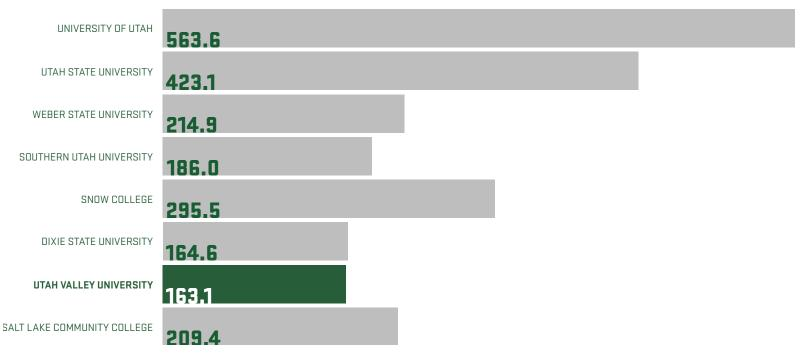
FACILITIES

INSTITUTION BY TOTAL SQUARE FEET



FACILITIES (CONT.)

INSTITUTION BY SQUARE FEET PER FTE



FACILITIES (CONT.)



5.2 NUMBER OF STUDENTS PER PARKING SPACE**

24% PERCENT OF STUDENTS WITH PARKING PERMITS**

**Excludes High School Students



UVU's goal is Utah's goal – to provide the most cost-effective, easily accessible, highquality education that meets the state's workforce needs, strengthens the economy, and helps people to live productive, dignified, and meaningful lives.

